#### **Sliding gates**

Reliable and user-friendly design

Modular construction delivering proven advantages

Optimum anti-intruder and anti-sabotage protection

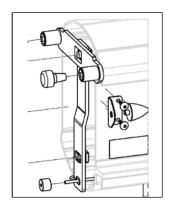


A prize-winning combination of top design and functional quality

## Delta

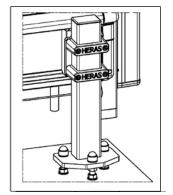
The Heras Delta gate fuses industrial top design with the certainty of functional quality. The cantilever gate has already won the ioN trophy for 'Good Industrial Design' for its design and functionality. One of the best and most attractive products on the market and one which will be a stylish and safe advertisement for your business. Heras delivers three different versions of the Delta gate through designs that seamlessly match the Heracles, Atlas and Pegasus bar fence systems. The basic configuratio of the three model lines has an aluminium lower beam and galvanised steel bars while a coated version of the gate is available as standard.





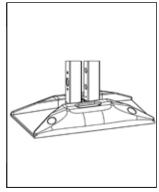
#### Stretch construction of the beam

- beam: profiled aluminium 205 x 285 mm
- tensioning wires 2 x Ø 8 mm
- tensioning element: steel, galvanised NEN-EN-ISO 1461



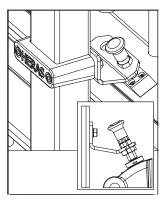
#### **Guiding system**

- double nylon road wheels Ø 90 and Ø 70 mm dustproof bearings aluminium guard around the road
- wheels
- aluminium wheel brackets,
- continuously height adjustable



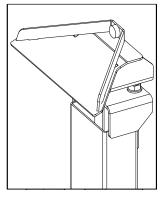
Central slam support for double-leaf gates
• steel prefab foundation, galvanised

- NEN-EN-ISO 1461
- aluminium slam support panel



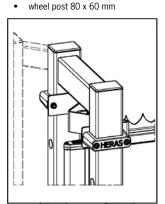
Safety device to prevent the gate being blown shut

steel closing protector

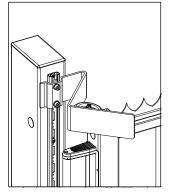


- Prefab rear slam support

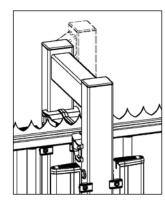
  standard on Delta 70/... and later models
- uprights 80 x 60 mm, galvanised NEN-EN-ISO 1461
- slam support panel, galvanised NEN-EN-ISO 1461



Support at top slam portal



Support at top slampost



Rollerset toprail







**Delta inside view** 

**Delta outside view** 

## **Technical specifications Single-leaf gate**

Gate type	Gate height	Clear width	Total space required
Delta 30	1.200 / 1.500 / 1.800 / 2.000 / 2.300 / 2.500	3105	8700
Delta 40	1.200 / 1.500 / 1.800 / 2.000 / 2.300 / 2.500	4155	10800
Delta 50	1.200 / 1.500 / 1.800 / 2.000 / 2.300 / 2.500	5055	13100
Delta 60	1.200 / 1.500 / 1.800 / 2.000 / 2.300 / 2.500	5955	14900
Delta 70	1.200 / 1.500 / 1.800 / 2.000 / 2.300 / 2.500	7255	18000
Delta 85	1.200 / 1.500 / 1.800 / 2.000 / 2.300 / 2.500	8455	20400
Delta 95	1.200 / 1.500 / 1.800 / 2.000	9355	22200

#### **Double-leaf gate**

Gate type	Gate height	Clear width	Total space required
Delta 3030	1.200 / 1.500 / 1.800 / 2.000 / 2.300 / 2.500	6320	17255
Delta 4040	1.200 / 1.500 / 1.800 / 2.000 / 2.300 / 2.500	8420	21455
Delta 5050	1.200 / 1.500 / 1.800 / 2.000 / 2.300 / 2.500	10220	26055
Delta 6060	1.200 / 1.500 / 1.800 / 2.000 / 2.300 / 2.500	12020	29655
Delta 7070	1.200 / 1.500 / 1.800 / 2.000 / 2.300 / 2.500	14620	35855
Delta 8585	1.200 / 1.500 / 1.800 / 2.000 / 2.300 / 2.500	17020	40655
Delta 9595	1.200 / 1.500 / 1.800 / 2.000	18820	44255

Dimensions are in mm. Electrically driven gates are fitted with anti crushing facilities that decrease the clear width of the gate by a few centimeters.

#### **Strong qualities**

- · Light-weight, as a result requiring little effort to operate it
- The stretch construction of the beam makes the gate strong and stable
- All critical bolt and nut connections are fully concealed
- Modular construction means that the parts are easy to replace
- Lock with a steel catch plate

#### **Colour schemes**

 Galvanised or coated. Standard coating, available as RAL 6005 (moss green), RAL 6009 (fir green), RAL 6014 (Heras green), RAL 7016 (anthracite grey), RAL 7030 (stone grey), RAL 9005 (black) and RAL 9010 (pure white).

- Other colours available upon request
- The RAL 9006 and RAL 9007 colours come in several variants and are only available - at a surcharge - if the specific additional 'variant' colour code is stated

#### Coating

Galvanised and aluminium parts are pre-treated before coating. An electrostatic powder-coating is then applied, after which the coated materials are cured in an oven (210 °C) to create a durable coating with an average thickness of 80 •m and a hardness of 80 buchholz.

# The Delta gate for optimum security

#### Delta in an Atlas configuration



### Delta in a Pegasus configuration



#### **Standard configuration**

- The Delta is available in the following configurations Heracles, Atlas Pegasus and Grence
- Centre-to-centre distance of bars is 135 or 150 mm
- Facilities to prevent the gate being blown shut and to prevent it from running out of its guide
- Sliding gates of 7 m and more are available with a rear slam support
- Sliding gates are (optional) available with a fence connectingpost
- Single or double-leaf; double-leaf configuration have a central slam support
- All versions are prepared for electric operation

#### **Options**

- The gate can be fitted with 1 or 2 rows of rotating dragontails with aluminium segments
- The gate can be supplied with coloured stripes; several colours are available
- preassembled





Met de Delta committeert Heras zich aan de inkoop van (deels) gerecycled aluminium. Een initiatief vanuit het Heras Climate Aware programma waarmee we streven naar energie effiency en CO<sub>2</sub> neutraal opereren.

