1. GENERAL INFORMATION

1.	GENERAL INFORMATION	3
1.1.	GENERAL DESCRIPTION	3
1.2.	BASIC DELIVERY SCOPE OF SC1300 ON WHEEL	
	CHASSIS WITH 10.5 M PLATFORM	8
1.3.	WARRANTY TERMS	11

Sales, Service and After sales

Plettac Ltd Tel.: +380 (44) 364 9304, 364 9305

info@plettac.ua www.plettac.ua

V25A_11.10

GENERAL INFORMATION

SC1300 Pos 1

1

SC1300 Pos 1

GENERAL INFORMATION

V25A_11.10

1. GENERAL INFORMATION

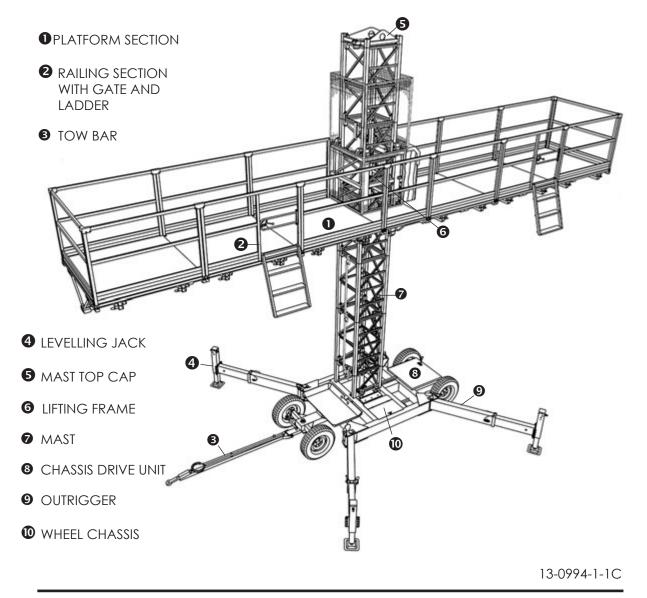
1.1. GENERAL DESCRIPTION

SCANCLIMBER SC1300 can be used either as a single or twin mast climbing work platform. It is designed to position men with their tools and other necessary equipment and material for working in high heights.

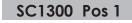
SCANCLIMBER SC1300 can be used for all kind of work: assembly, finishing, cladding and painting of buildings, facade work and industrial objects. It can be installed indoors as well as outdoors.

The platform is operated up and down with push-buttons on pendant control box. On the station there is also an emergency stop push-button.

SCANCLIMBER SC1300 consists of chassis, mast and platform sections which are connected to the lifting frame.



Drawing 1.1. SC1300 on wheel chassis.



Wheel chassis consists of a welded frame with four wheels and four telescopic outriggers which can be turned out with levelling jacks. They are used for setting the mast in vertical position. Chassis drive unit is available for the wheel chassis to make the travel at worksite easier.

Towing of the **SCANCLIMBER SC1300** at worksite is possible with a tow bar.

II IS NOT AL-LOWED TO TOW SC1300 ON PU-BLIC STREETS !!

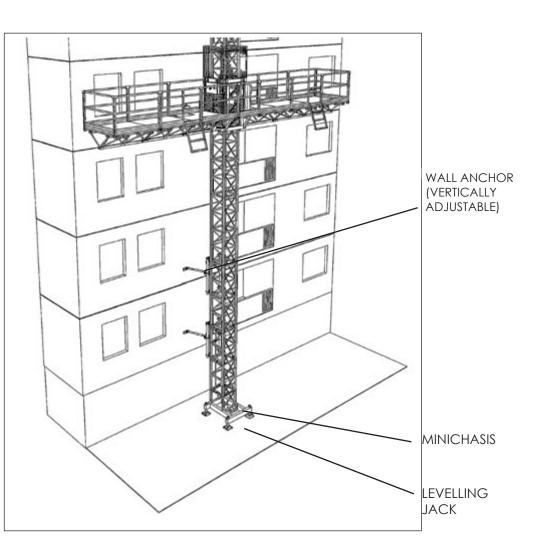
Mast consists of lattice structure mast sections which are assembled one on top of the other and connected with the mast bolt sets. On one side of the mast section there is the rack for platform drive

Top cap is bolted on the top of the mast. It works as a mechanical stopping device.

Top cap is also used as a hoist point when lifting mast sections or whole **SCANCLIMBER SC1300**.

The maximum lifting capacity of the top cap is 5500 kg.

The freestanding height of mast, assembled onto the wheel chassis, is limited. By using the anchoring system it is possible to reach the maximum height of 100 m. The minichassis has been designed for the narrow and close worksites. Drawing 1.2. SC1300 single on minichassis.

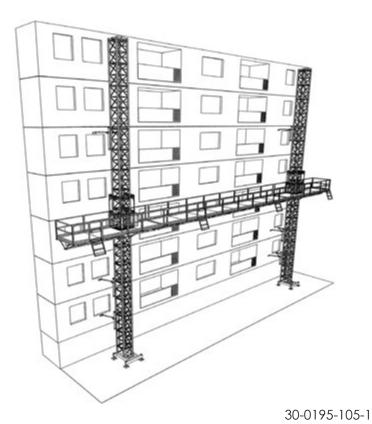


GENERAL INFORMATION

V25A 11.10

4

By connecting two **SC1300 SINGLES** together with platform hinged joints you will get a SC1300 **TWIN** with wider working area.



Drawing 1.3. SC1300 twin on minichassis.

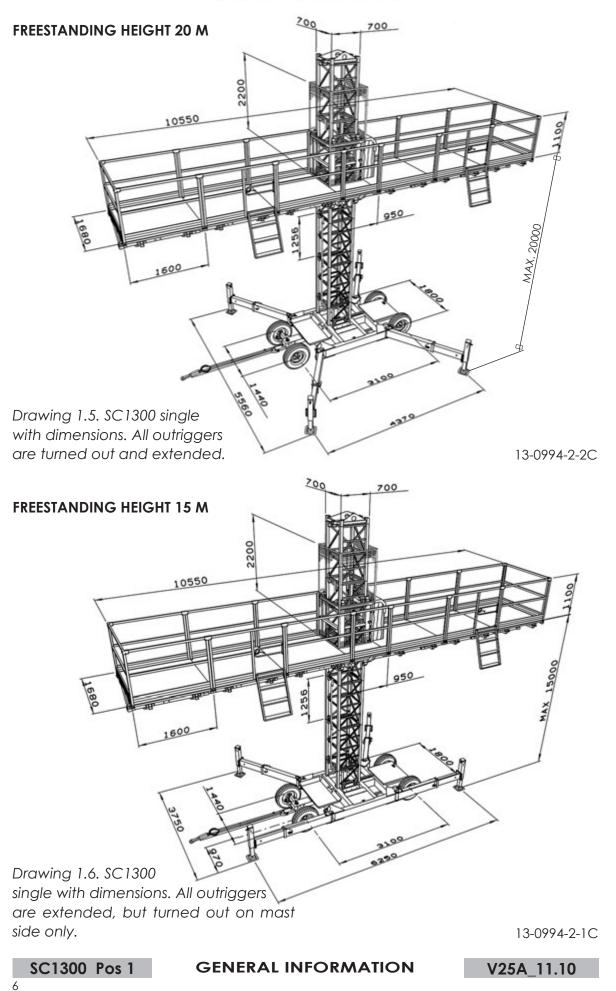
Drawing 1.4. SC1300 twin on wheel chassis.

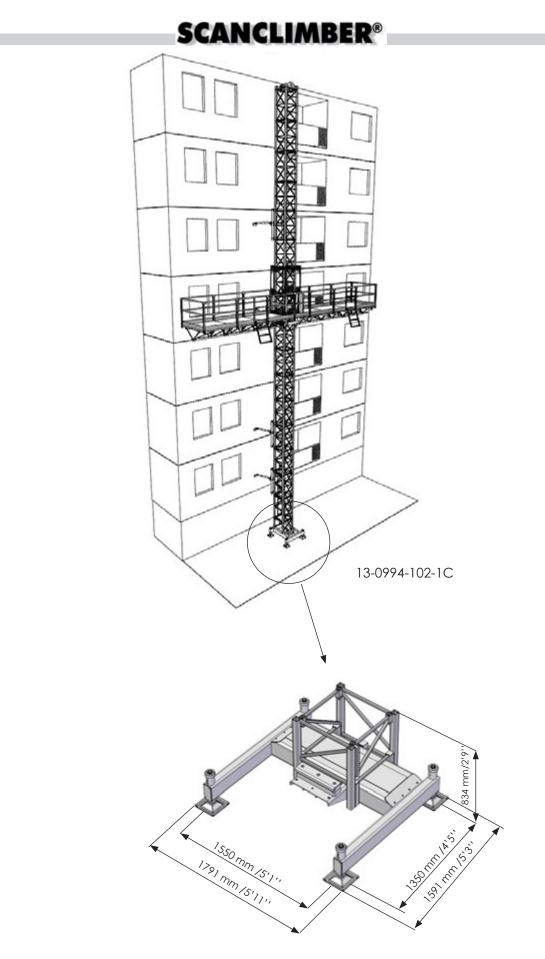
V25A_11.10

GENERAL INFORMATION

SC1300 Pos 1

5





Drawing 1.7. SC1300 single on minichassis. Minichassis with dimensions.



GENERAL INFORMATION



1.2. BASIC DELIVERY SCOPE OF SC1300 ON WHEEL CHASSIS WITH 10.5 M PLATFORM (SEE PICTURE NO. 13-0994-1)

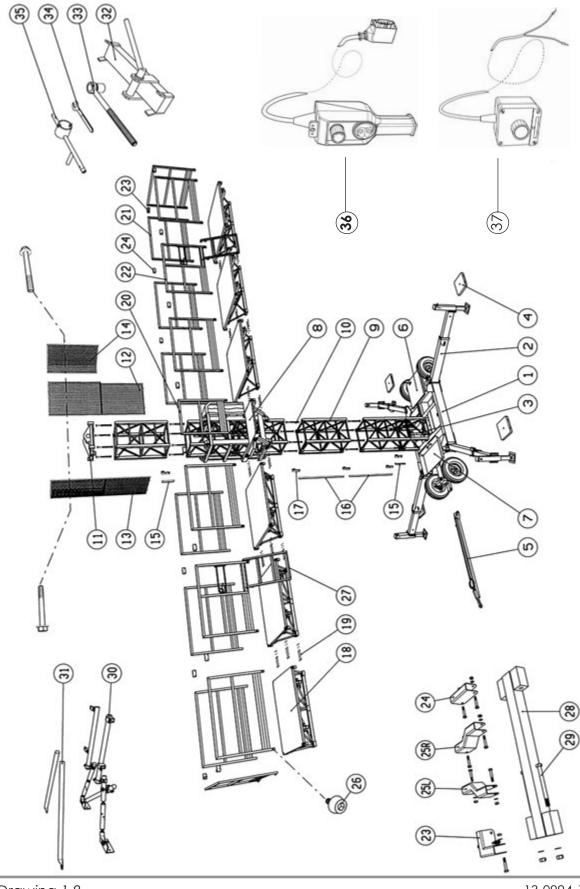
item description

pcs

1.	Wheel chassis 1
2.	Telescopic outrigger with levelling jack
3.	Centre jack (when mast height over 30 m) 1
4.	Ground plate
5.	Tow bar 1
6.	Chassis drive unit1
7.	Cable tray 1
8.	Lifting frame1
9.	Mast sectionx)
10.	Mast screw set
11.	Mast top cap (with screw set 4 pcs)
1 2 .	Mast guard 1
13.	Mast guard 1
14.	Mast guard 1
15.	Counter part of limit switch (top and bottom position)2
16.	Signalling bar2
17.	Fastening piece (for items 15/16)
18.	Platform section (1,68 x1,6 m)
19.	Platform screw set
20.	Railing (1,0 m)
21.	Railing (1,6 m)
22.	Railing with gate (1,6 m)
23.	Railing coupler 2 (corner piece) with fastening screws
24.	Railing coupler 1 (straight) with fastening screws
25.R.	Railing coupler 3 (sidemounting) with fastening screws
	Railing coupler 4 (sidemounting) with fastening screws
26.	Hex-socket cap-screw
27.	Ladder
28.	Side platform support
29.	Side platform screw set
30.	Anchor setx)
31.	Top anchor pipes
32.	Special tool (for platforms assembly)
33.	Special tool (for jacks)
34.	Special key (for guiding rollers)
35.	Special key (for safety brake)
36.	Pendant control for drive of the chassis and horizontal and vertical
	drive of the platform1
37.	Pendant control for safety brake test (single/twin unit)1

x) Depending on the mast height

V25A_11.10



Drawing 1.8. 13-0994-1 SC1300 single on wheel chassis with 10,5 m platform - basic delivery scope.

V25A_11.10

GENERAL INFORMATION

SC1300 Pos 1

TABLE OF PART QUANTITIES, WHICH DEPEND ON HOISTING HEIGHT

Parts and units, quantity of which depends on the mast height are specified in the following table. Double the quantitis for twin.

No	. Part	Drawing or spare Part No	Hoist	Hoisting height/m								
			20	30	40	50	60	70	80	90	100	
	Quantity/pcs											
1.	Mast section	PG100323	16 (32	24 48	32 64	40 80	48 96	56 112	64 128		80x) 160)	
1.1	. Mast bolt set	10005932	64	96	128	160	192	224	256	288	320	
2.	Wall anchors Min. quantity o anchors for mo wheel chassis		1 (2	2 4	3 6	4 8	5 10	6 12	6 12	7 14	8 16)	
	Min. quantity o for mast on mir		3 (6	4 8	5 10	6 12	7 14	8 16	8 16	9 18	10 20)	
3.	Cables in metro 5 x 6 mm ²	es m	28 (56	38 76	48 96	58 116	68 136	78 156	88 176	98 196	108 216)	
	x) Basic unit inc	cludes one asse	mbled m	nast s	sectio	on.						

GENERAL INFORMATION

V25A_11.10

1.3. WARRANTY TERMS

The seller warrants new **SCANCLIMBER** mast climbing work platform is supplied free from defects in material and workmanship.

The warranty is valid for six (6) months from the date of delivery.

The warranty of the equipment and parts manufactured by subcontractors is limited to the warranty of their respective manufactures.

The warranty does not cover:

- 1. damage or loss caused by transportation
- 2. damage or loss caused by misconduct, misapplication or accident
- damage or loss caused by negligence of instructions, service, maintenance or storage
- 4. normal deterioration of the equipment and damage resulting from wearing parts: material like rubber tyres, electrical equipment etc.
- 5. damage or loss caused by maintenance or repairs performed by a nonauthorized service personnel
- 6. damage or loss caused by purchaser's acts or omissions causing alternations to the quality or structure of mast climber
- 7. any such indirect damage or loss as loss of profit and downtime cost etc.

No claim will be accepted if non-original parts, not approved of by the seller, have been used.

Warranty claims should be done in writing describing the damage as completely as possible and sent to the address below within fourteen (14) days from the date of disclosure of the damage.

address:

SCANCLIMBER OY

- Turkkirata 26 FI-33960 PIRKKALA, FINLAND •
- TEL. +358 106 807 000 FAX. +358 106 807 033 •

The warranty liability is limited, at the sellers discretion to

- (1) replacing the damaged part or
- (2) repairing the damaged part by the seller or by a subcontractor or
- (3) granting a price reduction

The warranty of replaced or repaired part expires at the expiration time of the warranty of the mast climber.

The purchaser is obliged to send the damaged part to the seller for inspection by a request. Replaced or refunded parts become the property of the seller.

V25A 11.10